



The specific details of this brochure do not apply to any particular product supplied or offered for sale. Manufacturers reserve the right to vary specifications, including colours, with or without notice at such times in such manner as deemed appropriate. Major as well as minor changes may be involved. Every effort, however, is made to ensure the accuracy of the particulars contained in this brochure. Consult your Dealer for details regarding the specifications of any featured product. This publication shall not constitute - under any circumstances whatsoever - an offer by the Company to any individual. All sales are made by the Distributor or Dealer subject to and with the benefit of the standard Conditions of Sale and Warranty provided by the Distributor or Dealer, copies of which may be obtained upon request. While efforts are made to ensure specification accuracy, brochures are prepared and printed several months in advance of distribution and consequently cannot always immediately reflect either changes in specification or in some isolated cases the provision of a particular feature. Customers are always advised to discuss specific details with the supplying Dealer, especially if a selection is dependent upon one of the features advertised. Images in this brochure show optional accessories that are not standard equipment. Please contact your local dealer for information and specifications. Please note that the fuel consumption figures provided are results obtained by Honda under standardised testing conditions prescribed by WMTC. Tests are conducted on a rolling road using a standard version of the vehicle with only one rider and no additional optional equipment. Actual fuel consumption may vary depending on how you ride, how you maintain your vehicle, weather, road conditions, tyre pressure, installation of accessories, cargo, rider and passenger weight, and other factors. You accept that if you do go ahead and make a purchase or enter into any kind of transaction, whether for payment or not, you did so entirely in reliance on your own skill and judgement and not on that of anyone else.

RIDE WITH STYLE Read the owner's manual thoroughly. Get to know your machine and its capabilities. Concentration assists anticipation. Observe other road users' movements. Brake in plenty of time. Always wear a helmet and quality kit, ride fit and NEVER after drinking alcohol. Images shown in this brochure include some off-road riding carried out by professional riders in a controlled environment which should not be replicated on public roads. Good roadcraft and courtesy identify the skilled and stylish rider. Honda endorse the law that all helmet visors must comply with BS 4110. Visors that transmit less than 50% of visible light cannot legally be used on the road.

Honda Motor Europe - Motorcycles

Cain Road, Bracknell, Berkshire, RG12 1HL England insert local url



Please don't bin me. Honda Motor Europe sources
Pass me on to a paper responsibly from
friend or recycle me. manufacturers within the EU.

BLUE SKIES FOR OUR CHILDREN











COMPETITION SPIRIT

With its Cota 4RT model, Montesa has revolutionised the world of trials bikes, with a 4-stroke engine in a market dominated by 2-stroke bikes, offering high levels of power and torque with more progressive and measured performance.


Setting the pace

The Montesa Cota 4RT was born with a competitive spirit. The 260 cc engine can keep up with the pace at all times, with a full power curve especially at low and medium speeds. Its fuel injection and ignition map system offers improved traction and better throttle control. Engine braking has also been minimised to make the bike feel lighter and easier to control.

Sporty elegance

The new COTA 4RT260 has been redesigned to offer a touch of elegance, without any effect on its performance. The finish is mainly white with blue and red details that reflect the dynamic and competitive spirit of this Montesa. The aluminium tank and TECH fork with chrome finish and black leg enhance its Premium finish.







ALUMINIUM Frame

260 Engine

NEW BRAKE MASTER CYLINDER with improved touch and resistance



New brake master cylinder



Aluminium and steel exhaust





New more resistant crankcase guard

Anodised suspension caps



EXCLUSIVE REPLICA

Based on the excellent Cota 4RT, we have created an exclusive Race Replica inspired by the decoration on the World Champion bike.

In addition, the high-quality Showa suspension will always be appreciated on more complicated terrain.

It also includes a kit with carbon parts so that the rider can lighten and/or personalise the bike. This kit consists of a front fork bracket, shock covers, side engine covers, rim, exhaust and exhaust elbow stickers.





RACE REPLICA Decoration

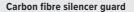
SHOWA

Suspension

NEW BRAKE MASTER CYLINDER with improved touch and resistance



An engine protector is added





New more resistant crankcase guard and side engine cover



EVEN MORE COMPETITIVE

The Cota 300RR includes modifications that make it an even more competitive bike. ECU maps give an improved engine response, especially at low and high revs.

Other features of the engine, such as the lighter three-ring piston, help to reduce vibrations and the new cylinder increases the engine's efficiency.

It also has a new triangular-section aluminium side stand, lighter and better integrated into the swing arm, as well as shorter than the previous version.


The spectacular Montesa 300RR still stands out for its exclusive features and its racing style.



Highly reliable 4-stroke engine



New side stand





COTA 300RR



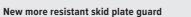
* The image shows the competition bike without lights kit.

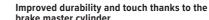






MICHELIN





Aluminium tank

EXCITING

4RIDE is the ultimate off-road bike for greater agility and adventures at the mountains. While it is recognisably from the multi-champion Cota stable, Montesa has included high technology, reliability and high-quality components, with superb usability, multipurpose and ergonomic features and a longer gear ratio to increase comfort and improve performance on longer rides.

ADVENTURES

This is what the new 4RIDE offers: enjoyable adventures in the mountains with no need to avoid more difficult terrain thanks to its manageability and low weight.





4.3 litres

Fuel tank

83^{kg}

Dry weight

An engine protector is added



Practical storage space underneath the seat for a jacket, gloves or other objects



New shorter kick start for easier starts astride



4RIDE

Wavy brake discs

SPECIFICATIONS





| Engine | MONTESA COTA 4RT | MONTESA COTA 4RT RACE REPLICA |
|-------------------------|--|--|
| Туре | Single cylinder, 4 strokes, 4 valves, SOHC, liquid cooling | Single cylinder, 4 strokes, 4 valves, SOHC, liquid cooling |
| Displacement | 258.9 cm ³ | 258.9 cm ³ |
| Bore x stroke | 78 x 54.2 mm | 78 x 54.2 mm |
| Compression ratio | 10.5 : 1 | 10.5 : 1 |
| Engine oil capacity | 0.6 litres ; Transmission: 0.57 litres | 0.6 litres ; Transmission: 0.57 litres |
| Intake | Electronic fuel injection PGM-FI | Electronic fuel injection PGM-FI |
| Fuel tank capacity | 1.9 litres | 1.9 litres |
| Electric System | | |
| Ignition system | Electronic digital transistor | Electronic digital transistor |
| Spark plug | CR6EH-9 (NGK) | CR6EH-9 (NGK) |
| Alternator power | ACG 160 W | ACG 160 W |
| Drive Train | | |
| Clutch | Wet Multi-plate | Wet Multi-plate |
| Clutch operating system | Hydraulic operated | Hydraulic operated |
| Transmission | 5 speed constant mesh | 5 speed constant mesh |
| Primary reduction | 3.166 (57/18) | 3.166 (57/18) |
| Gear ratio | 1st 2.800 (42/15) / 2nd 2.384 (31/13) / 3nd 2.000 (30/15) 4th 1.272 (28/22) 5th 0.814 (22/27) | 1st 2.800 (42/15) / 2 nd 2.384 (31/13) / 3 nd 2.000 (30/15) 4 th 1.272 (28/22) 5 th 0.814 (22/27) |
| Final reduction | 4.100 (41/10) | 4.100 (41/10) |
| Frame | | |
| Туре | Aluminium Twin Tube | Aluminium Twin Tube |
| Dimension (L×W×H) | 2,020 x 840 x 1,135 mm | 2,020 x 840 x 1,135 mm |
| Wheelbase | 1,320 mm | 1,320 mm |
| Caster angle | 23° | 23° |
| Seat height | 665 mm | 665 mm |
| Footrest height | 390 mm | 390 mm |
| Ground clearance | 310 mm | 310 mm |
| Suspension | | |
| Front | Telescopic fork TECH 39 mm, adjustable in preload and extension. Travel 167 mm | Telescopic fork SHOWA 39 mm, adjustable in preload and extension. Travel 167 mm |
| Rear | Pro-Link system with rear shock absorber R16V, adjustable in preload, extension. Travel 170 mm | Pro-Link System with rear shock absorber SHOWA adjustable in preload, extension. Travel 170 mm |
| Wheels | | |
| Rim type | Aluminium / spokes | Aluminium / spokes |
| Rim size | Front: 21 x 1.60 / Rear: 18 x 2.15 | Front: 21 x 1.60 / Rear: 18 x 2.15 |
| Tire size | Front: 80/100 21 (Dunlop) / Rear: 120/100 R18 (Dunlop) | Delantero 2.75 x 21 (Michelin) / Trasero 4.00 x 18 (Michelin) |
| Brakes | | |
| Front | Hydraulic disc of 185 \times 3.5 mm with 4 piston caliper and sintered metal pads | Hydraulic disc of 185 \times 3.5 mm with 4 piston caliper and sintered metal pads |
| Rear | Hydraulic disc 150 X 2.5 mm double piston caliper | Hydraulic disc 150 X 2.5 mm double piston caliper |





| Engine | MONTESA COTA 300RR | MONTESA 4RIDE |
|-------------------------|---|--|
| Туре | Single cylinder, 4 strokes, 4 valves, SOHC, liquid cooling | Single cylinder, 4 strokes, 4 valves, SOHC, liquid cooling |
| Displacement | 288 cm3 | 258.9 cm ³ |
| Bore x stroke | 80 x 57.2 mm | 78 x 54.2 mm |
| Compression ratio | 10.4:1 | 10.5 : 1 |
| Engine oil capacity | 0.6 litres ; Transmission: 0.57 litres | 0.6 litres ; Transmission: 0.57 litres |
| Intake | Electronic fuel injection PGM-FI | Electronic fuel injection PGM-FI |
| Fuel tank capacity | 1.9 litres | 4.3 litres |
| Electric System | | |
| Ignition system | Electronic digital transistor | Electronic digital transistor |
| Spark plug | CR6EH-9 (NGK) | CR6EH-9 (NGK) |
| Alternator power | ACG 160 W | ACG 160 W |
| Drive Train | | |
| Clutch | Wet Multi-plate | Wet Multi-plate |
| Clutch operating system | Hydraulic operated | Hydraulic operated |
| Transmission | 5 speed constant mesh | 5 speed constant mesh |
| Primary reduction | 3.166 (57/18) | 3.166 (57/18) |
| Gear ratio | 1st 2.800 (42/15) / 2nd 2.384 (31/13) / 3rd 2.000 (30/15) 4th 1.272 (28/22) 5th 0.814 (22/27) | 1st 2.385 (31/13) / 2nd 1.933 (29/15) / 3rd 1.500 (27/18) 4th 1.130 (26/23) / 5th 0.814 (22/27) |
| Final reduction | 4.100 (41/10) | 4.100 (41/10) |
| Frame | | |
| Туре | Aluminium twin tube | Aluminium Twin Tube |
| Dimension (L×W×H) | 2,020 x 840 x 1,135 mm | 2,035 x 835 x 1,160 mm |
| Wheelbase | 1,320 mm | 1,335 mm |
| Caster angle | 23° | 23° |
| Seat height | 665 mm | 905 mm |
| Footrest height | 390 mm | 390 mm |
| Ground clearance | 310 mm | 325 mm |
| Suspension | | |
| Front | Telescopic fork TECH aluminium bars 39 mm, adjustable in preload, compression and extension. Travel 167mm | Telescopic fork TECH 39mm, adjustable in preload and extension. 190 mm travel. |
| Rear | Pro-Link system with SHOWA damper, adjustable in pre-load and extension. Travel 170mm | Pro-Link system with R16V damper, adjustable in preload, extension. Travel 170 mm |
| Wheels | | |
| Rim type | Aluminium / spokes | Aluminium / spokes |
| Rim size | Front: 21 x 1.60 / Rear: 18 x 2.15 | Front: 21 x 1.60 / Rear: 18 x 2.15 |
| Tire size | Front: 2.75 x 21 (Michelin) / Rear: 4.00 x 18 (Michelin) | Front: 80/100 21 (Dunlop) / Rear: 120/100 R18 (Dunlop) |
| Brakes | | |
| Front | Hydraulic disc of 185 \times 3.5 mm with 4 piston caliper and sintered metal pads | Hydraulic disc of 185 \times 3.5 mm with MONOBLOC 4-piston caliper and sintered metal pads |
| Rear | Hydraulic disc 150 X 2.5 mm double piston caliper | Hydraulic disc of 185 × 3.5 mm with MONOBLOC 4-piston caliper |